

Data Sheet

E300 Series Enterprise Router



The Cradlepoint NetCloud Enterprise Branch Service with E300 Series Router is ideally suited for pop-up temporary locations, branches, stores, and restaurants. The all-in-one form factor includes full-featured routing, security, and Wi-Fi, making it easy to connect branches to the Internet and critical applications without the need for extra hardware or complicated configurations. And the embedded LTE modern means that connectivity is always available from day 1 without waiting for a wired connection.

Notable Features

- Take advantage of an embedded, Gigabit-Class LTE modem for fast day-1 or primary connectivity.
- Terminate a primary wired broadband link with LTE as failover for highly resilient hybrid connectivity.
- Open temporary locations without compromising security or reliability with an all-in-one design and compact form factor.
- Integrate into your existing network with standards-based dynamic routing and VPN tunnel support.
- Define policies through centralized, cloud-based management for easy deployment at scale.
- Add a second cellular modem for dual LTE connectivity.
- 5G ready acting as Captive Modem controller for Cradlepoint
 5G wideband adapters.

Ideal for Wireless WAN

For organizations moving to a Wireless WAN, the E300 offers the ability to pair LTE with a wired link and use LTE as a failover connection or a primary connection. For an all wireless WAN, the E300 offers Gigabit-Class LTE performance, which can support the throughput needs of a small- or medium-sized branch with the ability to add a second LTE connection to increase available bandwidth and reliability.

5G Ready for Upward Compatibility

The E300 Enterprise Branch Router is 5G ready and can act as a controller for a Cradlepoint 5G wideband adapter. This capability ensures upward compatibility for 5G, while still allowing optimal placement of the 5G adapter. The unique capability of Cradlepoint to operate the adapter in captive mode means that the two separate, Ethernet-connected, appliances can be managed as a single entity.

Performance

Stateful Firewall **Application Aware** IPSec VPN Concurrent Concurrent Typical Services & Analytics **VPN Tunnels** Sessions (TCP) Throughput Throughput Throughput Client Count 940 Mbps **940 Mbps 940 Mbps** 400 Mbps 20 130,000 50

Performance testing conducted based on requirements as defined in RFC2544 using fixed-frame 1518 byte packets. Throughput results reflect uni-directional UDP traffic with less than 1% packet loss as tested with wired connections.

Results do not reflect performance of the cellular wireless operator networks.

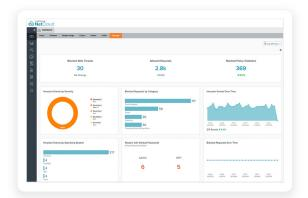


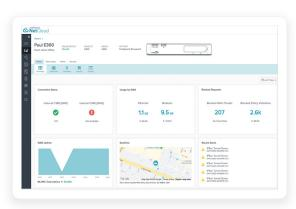
Key Software Capabilities

Cradlepoint NetCloud Service for the E300 provides everything needed to unlock the power of LTE at the network edge and connect users and IoT devices to critical applications and services. The NetCloud Service package for the E300 includes router software for optimizing routing, VPN, SD-WAN, and security capabilities. The cloud capabilities include group policy definition, reports, troubleshooting, and analytics dashboards. The service includes a warranty for as long as there is an active subscription on the router, online training, live and online support, and all software and firmware updates.

Router Services

Next generation hardware provides local processing power to handle demanding router-delivered services, such as support for VPN tunneling encryption that includes DMVPN, IPsec, GRE, and other tunneling technologies.



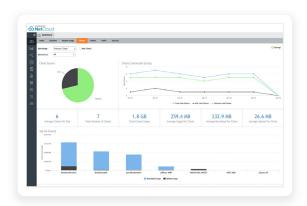


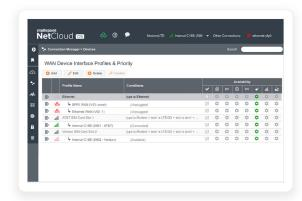
Security Services

NetCloud Service includes security features and options to optimize the E300 to meet the evolving security needs of distributed environments. The service includes stateful zone-based firewall enhancement capability to Application Aware Traffic Steering with the Advanced package.

Connection Manager

Connection Manager provides the ability to manage all WAN connections types, both wireless and wired, from a single software-defined policy. Our custom-built modem software ensures users establish Wireless WAN connectivity faster while maintaining the highest level of resiliency.





Cloud Services

NetCloud Manager delivers true zero-touch deployment with the ability to define and deliver policy across entire groups of endpoints. Users can create a cloud-orchestrated hub and spoke VPN network and gain insights and analytics required for rapid troubleshooting and diagnostic workflows.



Hardware Specifications

The following features are delivered through the hardware.

INTERFACES	
Modem:	One of the following: — Embedded Cat 7 LTE modem — 2 x SMA cellular antenna connectors — Embedded Cat 18 LTE modem — 4 x SMA cellular antenna connectors — Embedded Cat 4 LTE modem — 2 x SMA cellular antenna connectors Optional dual modem:
Ethernet:	 Modular MC400 Modem 5 x GbE RJ45 (LAN/WAN switchable) 1 x 10 GbE SFP+ (LAN/WAN switchable) SFP: Finisar FTLF8519P3BNL, FTLF1318P3BTL SFP+: Finisar FTLX8574D3BCL, FTLX1475D3BCL, FCBG110SD1Cxx
Wi-Fi:	Dual-radio, dual-band, concurrent operation (2.4 GHz and 5 GHz) — 2x2 MU-MIMO 802.11ax Wi-Fi 6 with DFS — 574 Mbps (2.4 GHz) and 1,200 Mbps (5 GHz) — Internal 2x2 antenna — Global Optimized Wi-Fi — WPA/WPA2/WPA3 Personal, WPA2/WPA3 Enterprise, Open — 802.11k, 802.11v
Expansion:	1 x USB 2.0 Type A (output: 5V, 500mA, 2.5W) 1 x Expansion Slot MC20BT Bluetooth Low Energy Module
GNSS/GPS:	1 x SMA GNSS antenna connector
ENVIRONMEN	TAL
Temperature:	Operating: 0 °C to 45 °C (32 °F to 113 °F) Storage: -20 °C to 70 °C (-4 °F to 158 °F)
Humidity:	Operating: 10% to 90% Storage: 5% to 95%

POWER	
Required:	Powered by external DC power supply, 100-240 VAC input, 12 VDC 2A output (included)
PHYSICAL	
Size:	135 x 270 x 44 mm (5.3 x 10.6 x 1.7 in)
Weight:	.82 kg (1 lb 13 oz)
CERTIFICATION	NS
Safety:	UL/cUL, CB Scheme, EN 60950-1, EN 62368-1
Materials:	WEEE, RoHS, REACH, California Prop 65
WI-FI POWER:	
FCC:	2.4 GHz: 33.14 dBm EIRP 5150–5250 MHz: 32.94 dBm EIRP 5250–5350 MHz: 29.90 dBm EIRP 5470–5725 MHz: 30.00 dBm EIRP 5725–5850 MHz: 32.81 dBm EIRP
IC:	2.4 GHz: 33.14 dBm EIRP 5150–5250 MHz: 25.74 dBm EIRP 5250–5350 MHz: 25.84 dBm EIRP 5470–5725 MHz: 29.82 dBm EIRP 5725–5850 MHz: 32.81 dBm EIRP
Europe:	2.4 GHz: 19.93 dBm EIRP 5150-5250 MHz: 22.76 dBm EIRP 5250-5350 MHz: 22.92 dBm EIRP 5500-5700 MHz: 29.08 dBm EIRP
Australia/ New Zealand:	2.4 GHz: 19.93 dBm EIRP 5150-5250 MHz: 22.98 dBm EIRP 5250-5350 MHz: 22.98 dBm EIRP 5500-5700 MHz: 29.82 dBm EIRP 5475-5825 MHz: 32.81 dBm EIRP
LEDs	
Refer to the E30	0 Series Enterprise Branch Router Quick Start



Enterprise-Class Modem Specifications

SPECIFICATION	E300-C18B	E300-C4D
Technology:	Cat 18 LTE Advanced Pro (3GPP Rel. 12) — Dual SIM slots, 2FF form factor — SIM-based auto-carrier selection	Cat 4 LTE (3GPP Rel. 11) — Dual SIM slots, 2FF form factor — SIM-based auto-carrier selection
Fallback:	WCDMA/UMTS/HSPA+	WCDMA/UMTS/HSPA+
Carrier Aggregation:	Up to 5 x CA downlink, 2 x CA uplink Refer to the Modem Carrier Aggregations article.	N/A
Peak Downlink Rates:	LTE: 1.2 Gbps WCDMA: 42.2 Mbps	LTE: 150 Mbps WCDMA: 42.2 Mbps
Peak Uplink Rates:	LTE: 150 Mbps WCDMA: 5.76 Mbps	LTE: 50 Mbps WCDMA: 5.76 Mbps
MIMO:	4x4 MIMO	2x2 MIMO
QAM:	Up to 256	Up to 64
LTE Bands:	LTE FDD — B1, B2(B25), B3, B4(B66), B5(B26/B18/B19), B7, B8, B12, B13, B14, B20, B28, B29, B30, B32, B71 LTE TDD — B38, B39, B40, B41, B42, B43, B46, B48	LTE FDD — B2, B4, B5, B12, B13, B14, B66, B71
WCDMA Bands:	B1, B2, B4, B5(B19), B8	B2, B4, B5
Power:	LTE 23 dBm ± 1, DC-HSPA+ 23 dBm ± 1 (typical conducted)	LTE 23 dBm ± 1; HSPA+ 23 dBm ± 1 (typical conducted)
Antennas:	SMA female connectors, external 600 MHz - 6 GHz cellular paddle antennas (Qty 4, included)	SMA female connectors, external 600 MHz - 6 GHz cellular paddle antennas (Qty 2, included)
GNSS/GPS:	Active GNSS — GPS, GLONASS, BeiDou, Galileo — DC voltage bias supplied (typical 3.1v)	Passive GNSS — GPS, GLONASS, BeiDou, Galileo
SMS:	Yes	Yes
Regulatory:	FCC (U.S.), IC (Canada), CE, RCM	FCC (U.S.), IC (Canada)
Network Operator Standards:	PTCRB (U.S., Canada), GCF (Worldwide)	PTCRB (U.S., Canada)
Network Operator Certifications:	AT&T, Verizon, Telstra (Cat 16)†	AT&T, Verizon⁺
Public Safety Network Certifications:	N/A	FirstNet Ready™ (including Band 14)
Private Cellular Network:	Yes, includes FCC Part 96 (CBRS OnGo Band 48)	N/A

[†] Cellular carriers and operators throughout the world may only require telecom industry certifications, like PTCRB or GCF, to operate on their network. Some carriers require additional testing and approval, beyond telecom certifications. A carrier listed in the approvals section means Cradlepoint completed additional testing and acquired technical approval for that given carrier. Any carrier not listed may not require additional testing or approval beyond telecom industry certifications to operate on their network.



Enterprise-Class Modem Specifications

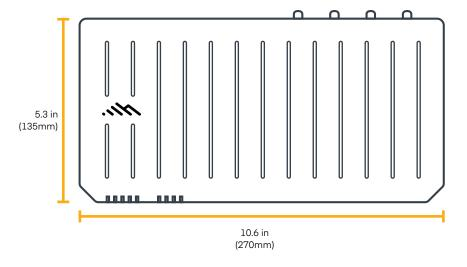
SPECIFICATION	E300-C7C	E300-C7D
Technology:	Cat 7 LTE (3GPP Rel. 11) — Dual SIM slots, 2FF form factor — SIM-based auto-carrier selection	Cat 7 LTE (3GPP Rel. 11) — Dual SIM slots, 2FF form factor — SIM-based auto-carrier selection
Fallback:	WCDMA/UMTS/HSPA+	WCDMA/UMTS/HSPA+
Carrier Aggregation:	Up to 2 x CA downlink, 2 x CA uplink Refer to the Modem Carrier Aggregations article.	Up to 2 x CA downlink, 2 x CA uplink Refer to the Modem Carrier Aggregations article.
Peak Downlink Rates:	LTE: 300 Mbps WCDMA: 42.2 Mbps	LTE: 300 Mbps WCDMA: 42.2 Mbps
Peak Uplink Rates:	LTE: 150 Mbps WCDMA: 5.76 Mbps	LTE: 150 Mbps WCDMA: 5.76 Mbps
MIMO:	2x2 MIMO	2x2 MIMO
QAM:	Up to 64	Up to 64
LTE Bands:	LTE FDD — B2, B4, B5, B7, B12, B13, B14, B25, B26, B66, B71 LTE TDD — B41, B42, B43, B48	LTE FDD — B1, B3, B7, B8, B20, B28, B32 LTE TDD — B38, B40, B41, B42, B43
WCDMA Bands:	B2, B4, B5	B1, B5, B8
Power:	LTE 22.5 dBm \pm 1, DC-HSPA+ 23 dBm \pm 1	LTE 22.5 dBm \pm 1, DC-HSPA+ 23 dBm \pm 1
Antennas:	SMA female connectors, external 600 MHz - 6 GHz cellular paddle antennas (Qty 2, included)	SMA female connectors, external 600 MHz - 6 GHz cellular paddle antennas (Qty 2, included)
GNSS/GPS:	Passive GNSS	Passive GNSS
SMS:	Yes	Yes
Regulatory:	FCC (U.S.), IC (Canada)	CE (EU)
Network Operator Standards:	PTCRB (U.S., Canada)	GCF (Worldwide)
Network Operator Certifications:	AT&T, Verizon [†]	See note [†]
Public Safety Network Certifications:	Verizon Frontline	N/A
Private Cellular Network:	Yes, includes FCC Part 96 (CBRS Band 48)	N/A

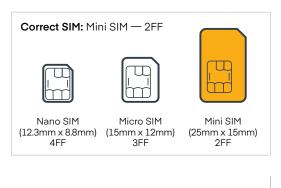
[†] Cellular carriers and operators throughout the world may only require telecom industry certifications, like PTCRB or GCF, to operate on their network. Some carriers require additional testing and approval, beyond telecom certifications. A carrier listed in the approvals section means Cradlepoint completed additional testing and acquired technical approval for that given carrier. Any carrier not listed may not require additional testing or approval beyond telecom industry certifications to operate on their network.




Hardware

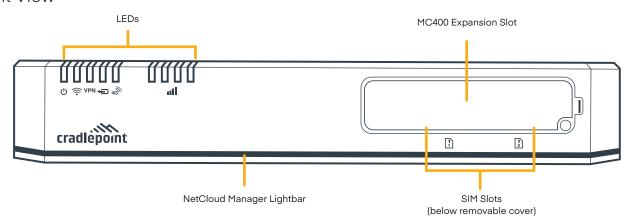
Physical Measurements



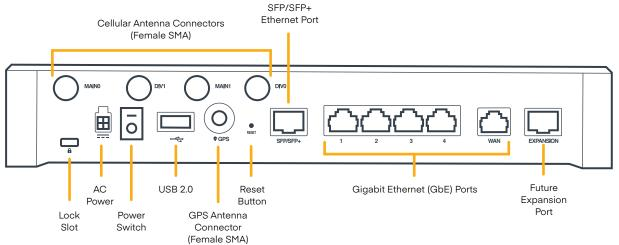




Front View



Rear View (Cat 18)





Ordering Guide

NetCloud Enterprise Branch Essentials packages and plans contain all the features and capabilities required for small to mid-sized branch applications. Essentials Packages include 24x7 support (phone support: 24 hour weekdays with emergency response on weekends, web: 24x7, chat: 24x5) and a limited lifetime warranty.

For additional capabilities, a **NetCloud Enterprise Branch Advanced Plan** can be added to the NetCloud Enterprise Branch Essentials Package at any time.

See additional details of what is included in the Essential and Advanced NetCloud software: cradlepoint.com/netcloud-service

For more details on the E300 Series of routers, included with the NetCloud Enterprise Branch Packages, see below.

NetCloud Package & Plans

REGION	DESCRIPTION	PART NUMBER
North America: U.S. & Canada	CAT 18 Modem	
	NetCloud Enterprise Branch Essentials Plan, Advanced Plan, and E300 router with Wi-Fi (1200 Mbps modem), North America	BFAx-0300C18B-GN
	NetCloud Enterprise Branch Essentials Plan and E300 router with Wi-Fi (1200 Mbps modem), North America	BF0x-0300C18B-GN
	CAT 7 Modem	
	NetCloud Enterprise Branch Essentials Plan, Advanced Plan, and E300 router with Wi-Fi (300 Mbps modem), North America	BFAx-0300C7C-GN
	NetCloud Enterprise Branch Essentials Plan and E300 router with Wi-Fi (300 Mbps modem), North America	BF0x-0300C7C-GN
	CAT 4 Modem	
	NetCloud Enterprise Branch Essentials Plan, Advanced Plan, and E300 router with Wi-Fi (150 Mbps modem), North America	End of Sale
	NetCloud Enterprise Branch Essentials Plan and E300 router with Wi-Fi (150 Mbps modem), North America	End of Sale
Rest of World:	CAT 18 Modem	
European Union, United Kingdom, Australia, Malaysia, Singapore & New Zealand	NetCloud Enterprise Branch Essentials Plan, Advanced Plan, and E300 router with Wi-Fi (1200 Mbps modem), International	BFAx-0300C18B-GM
	NetCloud Enterprise Branch Essentials Plan and E300 router with Wi-Fi (1200 Mbps modem), International	BF0x-0300C18B-GM
All Regions	NetCloud Enterprise Branch Advanced Plan Upgrade	BF0x-NCADV
	Renewal NetCloud Branch Advanced Plan Upgrade	BAx-NCADV-R
	Renewal NetCloud Enterprise Branch Essentials Plan and Advanced Plan	BFAx-NCEA-R
	Renewal NetCloud Enterprise Branch Essentials Plan	BF0x-NCESS-R

x = 1, 3, or 5 years



Accessories

INCLUDED	PART NUMBER
One of the following:	
— Power Supply for North America, 12V, 2A, 2×2, -20 °C to 60 °C	170716-000
 Power Supply, 12V, 3A, -20 °C to 60 °C, 2×2, (U.S., EU, UK, AU clips) 	170717-000
Cellular Antenna, Charcoal, 600 MHz - 6 GHz, SMA, 152 mm (Qty 2 or 4)	170801-000
One of the following:	
E300-C4D Cat 4 Cellular Antenna Alignment Tool	N/A
E3000-C18B Cat 18 Cellular Antenna Alignment Tool	N/A
Wall Mount Screw Pack	N/A
Rubber Feet for Desktop Mounting	N/A
OPTIONAL	PART NUMBER
Enterprise Branch E300 Cat 18 LTE Advanced Pro Modular Modem Kit†	BF-MC400-1200M-E
 MC400-1200M-B Cat 18 LTE Advanced Pro Modular Modem 	
E300 MC400-1200M-B Modem Door with Screw	
— Cellular Antenna, Charcoal, 600 MHz - 6 GHz, SMA, 152 mm (Qty 4)	
Enterprise Branch E300 Cat 6 LTE Advanced Modular Modem Kit [†]	BF-MC400LP6
 MC400LP6 Cat 6 LTE Advanced Pro Modular Modem 	
 Cellular Antenna, Charcoal, 600 MHz - 6 GHz, SMA, 152 mm (Qty 2) 	
Bluetooth Low Energy 5.1 (BLE) Module for E300 and E3000 Series Routers	BF-MC20-BT

[†]Refer to the Cradlepoint MC400 Modular Modem webpage for more information of modular modems.

Support & Warranty

The E300 is only sold as a component of NetCloud Branch Packages.

- NetCloud Packages include support for the full subscription term.
- All Cradlepoint hardware products are covered by a limited lifetime warranty for as long as they have a subscription license to an active NetCloud Service Plan.

Find the most up-to-date information at cradlepoint.com/e300-series